



AC Power

9830 Series Programmable AC Sources



The 9830 Series are low distortion, single-phase AC power sources delivering a maximum of 3000 VA, 300 Vrms, 30 Arms / 97.5 Apk with the output frequency adjustable from 45 Hz to 1200 Hz. Housed in a compact 3U form factor, the AC source is capable of generating both AC, DC, and AC+DC output.



Applications

- Pre-compliance testing according to IEC61000-3-2 and IEC61000-4-11/14/28/34
- Evaluate transformers, TRIACs, SCRs, and passive components
- Simulate common power grid faults and disturbances

Model		9832	9833
Max power		2000 VA	3000 VA
AC		150 V / 300 V / Auto	
Max voltage (rms)	DC	±212 V / ±424 V	
Max current (rms)	0 to 150 V	20 A	30 A
Max current (mis)	0 to 300 V	10 A	15 A
Frequency range	Frequency range		1200 Hz
Load regulation		≤ 0.1 % FS ((resistive load)
Total harmonic distortion (THD)		≤ 0.5 % at 45 to 400 Hz (resistive load)	
Remote interfaces		USB (USBTMC-compliant), GPIB, and LAN	

Features & Benefits

- AC, DC and AC+DC power source
- Measurements: Vrms, Arms, Vdc, +Apk, -Apk, inrush current, frequency, power factor, apparent power, reactive power, true power, and crest factor
- All measurements can be displayed simultaneously on a large and bright 4.3-inch color LCD
- Power line disturbance simulation functions using STEP, LIST, and Pulse modes
- Adjustable phase angle control
- Analog input control with a maximum bandwidth of 1.2 kHz
- Save setups and waveform data to USB flash drive
- Predefined sine, square, clipped sine and THD waveforms
- 5 user-defined waveforms
- Generate custom arbitrary waveforms on a PC and download and execute waveforms from internal memory
- List mode with 10 user-defined programs with up to 100 programmable steps each
- Digital I/O port for external triggering, action completed indicator, failure status indicator, and remote inhibit
- Comprehensive protection modes including OVP, OCP, OTP, fan failure, and key lock



A helpful tool for electricians, technicians, engineers, students, hobbyists and anyone dealing with electrical power.

Key Features

- Calculate DC power and single or three-phase AC true power, reactive power, and apparent power
- Delta-wye transformation, voltage drop, AWG size, THD, horsepower, and battery life calculators
- Ampacity table for insulated conductors per NEC Table 310.16
- Android[™] version supports multiple languages including French, Japanese, and Spanish



AC Power

9800 Series AC Power Sources



The 9800 Series is both a programmable AC source and measurement tool. These fully programmable linear AC sources deliver a maximum of 1500 VA through the universal line output terminals on the front and the output connector on the rear.

Max current

(rms)

3 A (0-150 V), 1.5 A (0-300 V)

6 A (0-150 V),

3 A (0-300 V)

12 A (0-150 V),

6 A (0-300 V)

Features & Benefits

AC Output

Frequency

range

45 Hz to

500 Hz

Max current

(peak)

12 A (0-150 V),

6 A (0-300 V)

24 A (0-150 V),

12 A (0-300 V)

48 A (0-150 V),

24 A (0-300 V

 Displays Vrms, Irms, Ipeak, frequency, PF, apparent power, true power, and elapsed output time

Line

regulation

0.1% max

for a ±10%

line change

Load

load)

Adjustable phase angle control

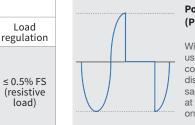
Crest

factor

3

■ Total harmonic distortion: ≤0.5% at 45 to 500 Hz (resistive load)

- Voltage and frequency sweep mode
- List mode: 10 user-defined programs with up to 100 programmable steps each
- BNC I/O for external triggering, output status indication/control, and synchronization
- OVP/OCP/OPP/OTP protection modes and key lock function
- Pre-compliance testing for voltage dips and frequency simulations according to IEC61000-4-11 / 4-14 / 4-28
- Standard USB (USBTMC-compliant), RS232, LAN and GPIB (9803 and 9805 only) interfaces



Power line disturbance (PLD) simulator

With the PLD simulator, users can produce common waveform disturbances like surges, sags, spikes, and dropouts at user-defined locations on the waveform.

5335B Power Meter

Max

power

300 VA

750 VA

1500 VA

Model

9801

9803

9805



The 5335B is a compact, single-phase AC power meter for measuring and analyzing energy consumption and power quality up to 600 Vrms, 20 Arms, and bandwidth of 100 kHz.

Harmonic histogram

	13 55	V_RANGE 30.000V
76.123 ^{THD 5}	0.020V	A_AUTO 5.0000mA
0.101 ^{Urms}	20.029%f -88.9фUI	RUN
		RESET
FUNC BAR LIST	15 40 45 50	SETUP

The parameters of each harmonic measured can be displayed in a bar chart.

Features & Benefits

- 4.3-inch color TFT LCD
- Simultaneously measure and display up to 12 AC and DC parameters
- Front panel USB host port for data storage to a USB flash drive
- Standard USB (USBTMC), RS232, and LAN interfaces
- Integration function with automatic range switching for measuring electric energy
- External current sensor interface for measurements above 20 A
- Total harmonic distortion (THD) and harmonic measurements up to the 50th harmonic with the ability to display individual harmonic components

Applications

Measure power, electric energy bought or sold back to the power grid, standby power, and harmonics of motors, interruptible power supplies, battery chargers, appliances, and consumer electronics.

	Key Specifications				
Basic voltage and current accuracy		±(0.1% of reading+ 0.2% of range)			
Measurement	Voltage	0 to 600 Vrms			
range	Current	0 to 20 Arms			
Input band	width	DC, 0.5 Hz to 100 kHz			
Measurem	ents	Voltage Current Active power Reactive power Apparent power Power factor Phase difference Frequency V Max/V Min A Max/A Min Crest factor Integration Harmonic distortion factor Total harmonic distortion (THD)			

DC Power Supplies

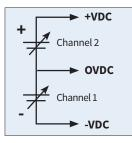




PC software is provided for front panel emulation, generating and executing test sequences or logging measurement data without the need to write source code.

9129B & 9130B Series Triple Output DC Power Supplies

These triple output linear programmable DC power supplies feature isolated outputs that can be adjusted independently or combined in series or parallel to output higher voltage or current. Additionally, these supplies can operate in tracking mode with user-configurable ratios between channels.

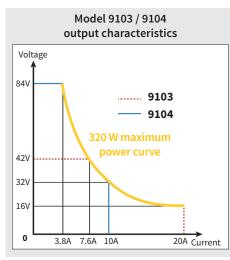


Bipolar output configuration

The independent and isolated outputs can be used to create positive and negative outputs between channels 1 and 2. This feature is useful for powering bipolar circuits and devices.

Model		9129B 9130B 9131B		9132B	
	Ch1 & Ch2	30 V, 3 A 30 V, 3 A 30 V, 6 A		30 V, 6 A	60 V, 3 A
Output ratings	Ch3	5 V, 3 A			
	Power	195 W	195 W	375 W	375 W
	Voltage	≤ 5 mVp-p / 1 mVrms	≤ 1 mVrms		
Ripple and noise	Current	≤ 6 mArms	≤ 3 mArms	≤ 5 mArms (ch1/ch2) ≤ 4 mArms (ch3)	≤4 mArms
Programming	Voltage	10 m V / 1 m A	1 mV / 1 mA		
resolution	Current	10 mV / 1 mA			
Load regulation	CV	≤ 0.02% + 4 mV	≤ 0.01% + 3 mV		
Load regulation	СС	<u><</u> 0.2% + 3 mA		$\leq 0.1\% + 3 \text{ mA}$	
Remote interface		USB Adapter	US	B (USBTMC), RS232, GP	IB
Memory locations		29	36		
Remote sense			\checkmark		
Output timer				\checkmark	





9103 & 9104 Multi-Range DC Power Supplies

The 9103 and 9104 can replace multiple supplies on your bench or in your rack. Unlike conventional supplies with fixed output ratings, these power supplies automatically recalculate voltage and current limits for each setting, providing max output power in any Volt/Amp combination within the rated voltage and current limits.

Features & Benefits

- Save up to 3 user-defined voltage and current presets for quick recall
- Output On/Off control
- Step and ramp programming function
- Analog remote control function
- USB interface
- Remote sense terminal

Model		9103	9104
Variable output voltage		0 to 42 V 0 to 84 V	
Va	ariable output current	0 to 20 A 0 to 10 A	
	Max power	320) W
Ripple and	Voltage	≤ 80 mVp-p / ≤ 8 mVrms	
noise	Current	≤ 200 mA	≤ 50 mA
Voltage	Load (0 to 100% rated curent)	≤ 120 mV ≤ 100 mV	
regulation	Line (90 to 264 VAC variation)	≤ 10	mV

DC Power Supplies and DC Electronic Loads

1696B Series Programmable DC Power Supplies



The 1696B Series of compact 200 W DC power supplies are equipped with programming and protection features commonly found in more expensive performance instruments. Programming features include list mode for repetitive operation and 10 user-configurable voltage/current presets for quick recall.

Features & Benefits

- Built-in voltage, current, and power meter
- List mode (timed programming): program up to 20 steps
- Automatic CV/CC crossover operation
- Protection features: overvoltage (OVP), overcurrent (OCP), overtemperature (OTP) and key-lock function
- Control up to 31 power supplies from one PC through RS485
- USB and RS485 interfaces, supports basic SCPI commands

Applications

Suitable for many applications including repetitive test routines in R&D, production testing, product evaluation, or in education environments.

PC connectivity



- List mode (timed programming): Quickly set voltage, current, and duration for up to 20 steps
- Data logging function records voltage, current, and power measurements which can be exported in spreadsheet format

Model 1696B 1697B 1698B Voltage 1 to 20 V 1 to 40 V 1 to 60 V Current 0 to 10 A 0 to 5 A 0 to 3.3 A Max. Output Power 200 W 1

8500B Series Programmable DC Electronic Loads



The 8500B Series programmable DC electronic loads improve upon all aspects of its predecessor while maintaining dependability at a value price. This series supports both SCPI and the backwards compatible legacy protocol.

Features & Benefits

- Maximum input power up to 1500 W
- CC/CV/CR/CW operating modes
- Transient mode up to 10 kHz in CC mode
- 16-bit voltage and current measurement system with up to 0.1 mV / 0.1 mA resolution
- List mode and adjustable slew rate in CC mode
- Short circuit test
- Built-in battery test function with voltage level, capacity level, and timer stop conditions

Model	8542B	8500B	8502B	8510B	8514B
Power	150 W	300 W	300 W	600 W	1500 W
Rated Voltage	150 V	150 V	500 V	120 V	120 V
Rated Current	30 A	30 A	15 A	120 A	240 A

Battery test software



Couple the 8500B load with power supplies such as the 9115 or 9200 series to perform charge/discharge tests on batteries.

DC Electronic Loads

8600 Series Programmable DC Electronic Loads



Model 8600-8602



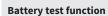
Model 8610-8622

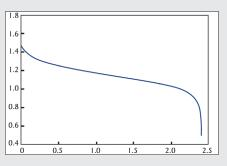
The 8600 Series programmable DC electronic loads provide the performance of modular system DC electronic loads in a compact benchtop form factor. With fast transient operation speeds up to 25 kHz, and high 16-bit measurement resolution and accuracy, these DC loads can be used for testing and evaluating a variety of DC sources such as DC power supplies, DC-DC converters, batteries, battery chargers, and photovoltaic arrays.



Features & Benefits

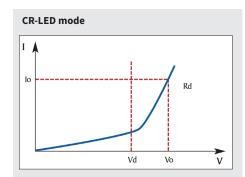
- CC / CV / CR / CW operating modes
- Measurement speed to 50 kHz
- Remote sense function
- Adjustable slew rate in CC mode
- Standard RS232, USB (USBTMC), and GPIB interfaces supporting SCPI commands for remote control
- Analog current control and monitoring
- OVP / OCP / OPP / OTP and reverse voltage protection





The built-in battery test function uses CC mode to calculate the battery capacity using a fixed current load discharge. Users can specify cut-off voltage level, capacity level and time stop conditions.

	Input Ratings			Madal
Power	Voltage	Current	Factor	Model
150 W	120 V	30 A		8600
250 W	120 V	60 A	2U half-rack	8601
200 W	500 V	15 A	-	8602
750 W	120 V	120 A		8610
750 W	500 V	30 A		8612
1500 W	120 V	240 A	30	8614
1500 W	500 V	60 A	30	8616
3000 W	120 V	480 A		8620
2500 W	500 V	100 A		8622
4500 W	120 V	600 A	CIL	8624
6000 W	120 V	720 A	6U	8625



Use the load's unique CR-LED operating mode to test LED drivers. This function allows users to configure the LED's operating resistance and forward voltage to simulate the loading behavior of typical LEDs.

LCR & DC Resistance Meters



Features & Benefits

- Four-terminal Kelvin type test leads included
- Low power test mode to protect DUT
- Manual or Auto ranging
- User selectable speed options
- Zero correction
- High-speed bin-sorting with statistical functions
- Comparator with pass/fail alarm beeper function
- Memory for 30 groups of parameters
- Screen capture to USB drive
- AC input power line filtering to eliminate the influence of noise on the instrument
- Handler interface

2800 Series DC Resistance Meters

The 2800 Series DC resistance meters feature high accuracy and resolution. The 2840 is economically priced to meet the need of applications where extended range and temperature correction are not required.

Applications

Both meters are ideally suited for measuring contact resistance of relays, switches, interconnects, PCB traces, bonds, and cables. The 2841 adds extended range, accuracy and temperature measurement for evaluating coils, motor windings, transformers, actuators and conductive materials.



Touch screen to zoom or enter values

Model	2840	2841
Measurement range	1 μΩ to 20 kΩ	0.1 μΩ to 110 MΩ
Best accuracy	0.05%	0.01%
Measurement resolution	1 μΩ	0.1 μΩ
Displayed measurements	1	1 or 2
Measurement functions*	R and LPR	R, R-T, T, LPR, LPR-T
Ranges	4 + Auto	11 + Auto
Temperature measurements (TC and △t)		\checkmark
Bins	3	10
Remote interface	RS232, USB (USBTMC)	LAN, RS232, USB (USBTMC)

* R – Resistance, LPR – Low Power Resistance, T - Temperature



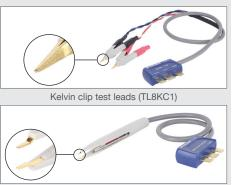
Features & Benefits

- 40,000 counts resolution on primary and 10,000 counts resolution on secondary display
- Automatic calculation of secondary parameters D, Q, θ, ESR and DCR
- Data Hold and Min/Max/Average recording
- USB (Virtual COM) interface and SCPI compliant commands for remote communication

880 100 kHz Dual Display Handheld LCR Meter

The 880 offers many features typically found only in bench LCR meters such as test frequencies up to 100 kHz, selectable test signal levels, and 4-terminal measurement capabilities to help minimize measurement errors and improve measurement accuracy.

Key Specifications			
Measurements L, C, R, G, X, Z, Y, B, G, Q, D, DCR			
Basic accuracy	0.1%		
Test frequency	100 Hz, 120 Hz, 1 kHz, 10 kHz, 100 kHz		
Backlit display			
Auto detect mode			
Tolerance mode	1%, 5%, 10%, 20%		
Measurement rate	4 readings/sec (fast) 1.5 readings/sec (slow)		



SMD tweezer (TL8SM) Standard accessories include an AC adapter with rechargeable 9 V battery, mini USB cable, shorting plate, banana-to-alligator test leads, Kelvin clip test leads, and additional tweezer accessory for convenient measurement of SMD components.

LCR Meters

894 & 895 Performance LCR Meters

The 894 and 895 are high accuracy and high precision bench LCR meters capable of measuring inductance, capacitance, and resistance with a basic accuracy of 0.05% over a frequency of up to 1 MHz. These meters feature a vivid 4.3-inch TFT LCD with five convenient display modes, auto level control (ALC), cable length compensation (1/2/4 m), and bin sorting comparator. For accurate measurements, these performance LCR meters provide Open, Short, and Load corrections.



Remote PC control

< LAN SETUP >		SYSTEM
LAN Status	: Working Properly	SETUP
HOST NAME	: 89x	LAN
DHCP	: OFF	SETUP
AUTO IP	: OFF	
IP ADDR	: 10. 0. 1.55	
SUBNET MASK	: 255.255.254. 0	
GATEWAY	: 10. 0. 1.254	DEFAULT
DNS SERVER1	: 10. 0. 1.254	SETTINGS
DNS SERVER2	: 10. 0. 1.254	SYSTEM
		RESET

Integrate your LCR meter into an automated test system and control it from a PC using SCPI commands via the RS232, USB, LAN, or GPIB interface.

BIN comparator

<pre>< BIN No. DISP > FUNC : R−X</pre>	RANGE : AUTO	ON
FREQ :1.000kHz LEVEL :1.000 V	BIAS :0.00 mV SPEED :SLO W COMP : <mark>ON</mark>	OFF
BIN	OUT	

Use the BIN comparator function to sort components in up to 10 bin locations.

List sweep

				NT OWEED D	Z 1 10
MEAS DISPLAY				ST SWEEP D :SEQ	MODE
	CMP	D []	Cs[F]	FREQ[Hz]	No.
BIN		0.00162	102.797n	20.0000	001
NO.		0.00773	101. 775n	5.01990k	002
·		0.00973	101.408n	10.0198k	003
BIN		0.01098	101.149n	15.0197k	004
COUNT		0.01183	100.946n	20.0196k	005
		0.01255	100.780n	25.0195k	006
LIST		0.01315	100.637n	30.0194k	007
SWEEP		0.01371	100.511n	35.0193k	*008
·		0.01423	100.400n	40.0192k	009
383		0.01466	100.301n	45.0191k	010

Use the built-in sweep function to conveniently display, analyze and store primary and secondary parameters of a component at up to 201 frequencies.

LCR Meter

LCR Meter Guide



: 50.00mV

Introduction to the benefits of LCR meters and the theory behind the measurements, plus related terms and example applications.

For guides and applications, visit: bkprecision.com/product-applications

LCR Meters and Signal Generators

891 Bench LCR Meter



The 891 is a compact, precise, and versatile LCR meter capable of measuring inductors, capacitors and resistors at DC or from 20 Hz to 300 kHz, at both low and high impedance ranges. A large color display with all important parameters and measurement visible on one screen makes this meter easy to operate. The outstanding performance of the 891 makes it an invaluable tool for production, quality control, and R&D.

47.00	μF		LEV	ĔL	10.	VR	S	SΡ	NGE EED	FA:	ŠŤ		STOP	
40													BEEP	
												OFF	PASS F	ATI .
30	_	T	T					1				-		
20			-	-1-			_							
10	_	-	-	-	÷	_	_	-		-		-	TRIA	
0											_		TRIG	
1	2	3	4	5	6	7	8	9	S	0	BIN			
AS FUN	IC	-	IN		÷.	SWE	-	Ĩ		DIS			YSTER	1
ZRDC		0U		88		FR					HIST		ISIE	

Quickly sort components with 9 primary BINs, 1 secondary BIN, and 1 out BIN

Cs	MS STOP	300.0 Hz H 300.0KHz L	0 70.00nF TEP 1	START
120n 107n				SWAP
95.0n				CURSOR LEFT
82.5n 70.0n	1K	10K	Hz	CURSOR RIGHT
MEAS FUNC c l z r dcr	BIN TOL ABS	SHEEP FREQ	DISP LIN COG TEL	SYSTEM

Linear and logarithmic sweep function to characterize components up to 300 kHz

	Model	891	894	895	
Measurem	ent parameters			G, θ, Q, D, DCR	
Basic accuracy		0.1%	0.059	%	
DCR meas	urement range	0.1 Ω to 20 MΩ	0.01 Ω to 1	L00 MΩ	
	Frequency range	20 Hz to 300 kHz	20 Hz to 500 kHz	20 Hz to 1 MHz	
	Frequency accuracy	0.1%	0.019	%	
Test signal	AC level range	0.5 Vrms and 1 Vrms (fixed)	5 mVrms to 2 Vrms / 50 µArms to 20 mArms (adjusta		
	DC bias	-	±5V / ±50 mA		
	Output impedance	100 Ω (typical)	30 Ω, 50 Ω, or 100 Ω		
	e measurement peeds	200 ms (Fast), 800 ms (Slow)	13 ms (Fast), 90 ms (Med), 370 ms (Slow)		
Auto leve	el control (ALC)	-	\checkmark		
Cable lengt	h compensation	-	√		
Handl	er interface	-			
Remote interface		USB (Virtual COM), GPIB, and LAN	RS232, USB (USBTMC), LAN and GPIB (895 Only)		
Din	nensions	258 x 113 x 381 mm	369 x 108 x 408 mm		
V	Veight	3.4 kg	5 kg	5	

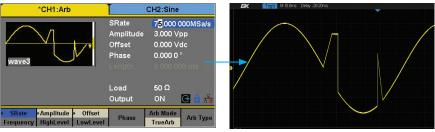
4060B Series Dual Channel Function/Arbitrary Waveform Generators



The 4060B Series Dual Channel Function/ Arbitrary Waveform Generators are capable of producing precise sine, square, triangle, pulse, and arbitrary waveforms. The intuitive touchscreen display simplifies control of many features including extensive waveform modulation schemes, linear/logarithmic sweep, burst mode, and variable DC offset.

Dual architecture operation

The 4060B Series arbitrary waveform generator (AWG) architecture can be toggled between conventional DDS or true arbitrary mode. All models are capable of generating 16-bit waveforms up to 300 MSa/s in DDS or 75 MSa/s in true arbitrary mode.



Custom true arbitrary waveform at 75 MSa/s, 8 Mpts

True arbitrary mode oscilloscope view

Shown in the oscilloscope view above, the 8 million point arbitrary waveform is accurately reproduced with high signal fidelity.

Signal Generators

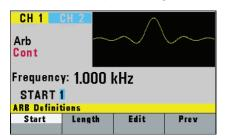
Dual Channel Function/Arbitrary Waveform Generators

4047B

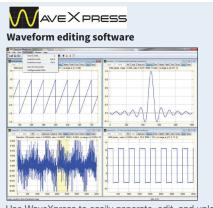


The 4047B is a versatile dual channel 20 MHz function generator with arbitrary waveform capability. It features a true point-by-point AWG (arbitrary waveform generator) architecture to produce accurate and precise arbitrary waveforms combined with a DDS architecture offering easy-to-use conventional function generator capabilities.

Front panel arbitrary waveform generation



From the front panel, waveforms can be defined from scratch by entering data point-by-point or by loading and modifying predefined waveforms.



Use WaveXpress to easily generate, edit, and upload custom arbitrary waveforms to the generator via the remote interface. Generate waveforms in the software by importing a text file or define via freehand, point draw, and waveform math functions.

4050B Series



The 4050B Series dual channel function/ arbitrary waveform generators are capable of providing stable and precise sine, square, triangle, pulse, and arbitrary waveforms up to 60 MHz, using a DDS-based architecture.

Wide variety of modulation schemes



These instruments are capable of many different types of modulation for various applications.

Harmonics generator function



Generate up to 10 harmonics with independent amplitude and phase settings.

Common Features

- 4.3-inch color LCD display
- Two fully independent channels with individual output On/Off buttons
- Synchronize the phase of both channels with the push of a button
- Low-jitter square wave generation for simulating reliable clock signals, generating triggers, or validating serial data buses
- Linear and logarithmic sweep
- Variable DC offset
- Adjustable duty cycle
- Internal/external triggering
- Gate and burst mode
- Built-in frequency counter

Model	4047B	4050B Series	4060B Series		
Maximum sine frequency	20 MHz	10 MHz to 60 MHz	40 MHz to 120 MHz		
Amplitude	0 to 10 Vpp into 50 ohms for entire frequency range	0 to 10 Vpp into 50 Ω, ≤ 10 MHz 0 to 5 Vpp into 50 Ω, >10 MHz	0 to 10 Vpp into 50 Ω, ≤ 20 MHz 0 to 5 Vpp into 50 Ω, > 20 MHz		
Modulation	AM, FM, FSK, PM, PWM	AM, DSB-AM, FM, PM, ASK, FSK, PSK, PWM			
Vertical resolution		14 bit	16 bit		
AWG architecture	True point-by- point AWG	DDS-based AWG	True-point-by-point and DDS-based AWG		
Sample rate	125 MSa/s	150 MSa/s	DDS mode: 300 MSa/s True arbitrary mode: 75 MSa/s		
Arbitrary waveform length		16 kpts	8 Mpts		
Built-in arbitrary waveforms	9	19	96		
Dedicated waveform keys	\checkmark	-			
Channel tracking	-	١	/		
Harmonics generator	-	١	/		
Ext 10 MHz reference I/O	-	١	/		
Remote interface	USB (Virtual COM)	LAN, USB device (USBT	MC), USB host interface		

Data Recorders

DAS30/50/60 High Speed Multi-Function Recorders



The DAS30/50/60 high-speed multi-function recorders are suited for motor monitoring, manufacturing, and industrial applications. They feature 2, 4 or 6 configurable channels, high-speed sampling (1 MSa/s), a wide input range (±5 mV to ±500 V), large internal solid-state memory up to 64 GB, 9.5 hrs of battery life, and CAT III isolation rating.

Features & Benefits

- Fast 1 MSa/s sample rate (memory mode) and 100 kHz bandwidth for capturing intermittent events
- Accurately view and record signals from ±5 mV to ±500 VDC and 424 VRMS
- CAT III 600 V rated isolated channels
- Wide 10-inch touchscreen TFT display
- Capture mixed signals with one instrument, such as high voltage/current waveforms, temperature and logic data

DAS220-BAT & DAS240-BAT Portable Multi-Channel Data Recorders





Scan QR code to watch the DAS220/DAS240 overview video The DAS220-BAT and DAS240-BAT are suited for process control and environmental sensor monitoring. They feature expandability from 10 to 200 configurable channels, a sampling interval of 1 ms/channel, input range of ±0.5 mV to ±100 V, an internal solid state memory of 32 GB, and up to 15 hrs of battery life.

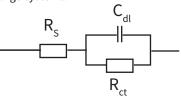
Features & Benefits

- Wide 10-inch touchscreen TFT display
- 10 built-in universal analog inputs
- Extended battery life of up to 15 hours
- Versatile temperature measurements supporting thermocouples and Pt100 / Pt1000 temperature sensors

Feature	DAS30	DAS50	DAS60	DAS220-BAT	DAS240-BAT
Isolated Universal Channels	2	4	6	10	20 to 200
File Mode Sampling Interval	5 µs (200 kSa/s)	5 µs (200 kSa/s)	5 µs (500 kSa/s)	1 ms	1 ms
Memory	32 GB	32 GB	64 GB	32 GB	32 GB
Battery Life	9.5 hrs	9.5 hrs	9.5 hrs	15 hrs	15 hrs
110 mm Thermal Printer	Factory option	Factory option	Factory option	-	-
2 Pt100/Pt1000 Inputs	Factory option	Factory option	Included	Included	Included

Battery Test Solutions

B&K Precision offers a wide array of internal resistance/impedance based battery test solutions including handheld and benchtop units for field environments, labs, quality control, and production use, as well as frequency response analyzers for complex AC impedance data analysis and charge/ discharge systems.



Battery charge/discharge solution with sequencing and data logging



Model of simplified Randles cell

Model	9200/9115 & 8600/8500B	603B	BA6010 & BA6011	BA8100
Test method	Charge / Discharge Charge and discharge battery while logging results	DC Resistance Measure open and loaded battery voltage and calculate internal DC resistance	AC Impedance Uses a 1 kHz fixed frequency AC signal to calculate battery impedance	EIS (electrochemical impedance spectroscopy) Stimulate the battery with a low-level sinusoidal AC current at a particular frequency and then measure both the stimulating AC current and the resultant AC voltage. Repeat for various frequencies.
Result	V/I plots with calculated amp-hours (Ah)	Displays remaining capacity of lead-acid battery in % Internal battery resistance	Real-time display of voltage, impedance, phase angle and capacitance	Real-time display of voltage, current and impedance. Generates Nyquist and Bode plots to identify specific battery model elements.
Advantages	Measures actual capacity of a battery directly	Quick, easy and repeatable measurement, records battery measurements	Fast measurement speed. Ability to measure battery capacitance.	Provides large amount of data and detailed information about individual battery model elements
Disadvantages	Time consuming	Not suitable fo batteries over a 100 A	Individual battery model elements seen as one impedance value	Requires complex data analysis

BA6010 Series Battery Analyzers



The BA6000 Series Battery Analyzers use a 1 kHz AC constant current source to measure the battery's impedance expressed by 11 different measurement functions. With a basic voltage and impedance accuracy of 0.1% and micro-ohm resolution, these instruments are well-suited for analyzing a wide range of battery types and configurations in the lab, quality control and manufacturing environments.

Features & Benefits

- 4.3-inch color LCD display
- Graphing display of voltage and resistance with on-screen measurement tools
- 4-wire test fixture with monitoring for Hi drive open, Low drive open, and both open
- Compare and sort using 10 bins with statistical evaluations
- Δ% mode for quickly determining the percent difference between batteries
- Pass/Fail indicator with audible tone
- 50 measurements per sec
- Handler interface
- Internal and external file storage







Model	Input Voltage	Input Range	Measurement Functions	Test Signal	Basic Accuracy Impedance	Impedance Resolution	Voltage Resolution	Remote Interface
BA6010	100 µV to 60 V	6 V / 60 V	R, R-V, V, R-Q, L-Q, L-R, R-X,	Sine wave	0.104	1.00	1\/	RS232, USB,
BA6011	100 µV to 300 V		C-D, Ź-Q, Ż-R and Ŕ-C	(1 kHz ±0.2 Hz)	0.1%	1 μΩ	1 µV	and GPIB

Battery Test Solutions

BA8100 EIS Battery Analyzer

Swept frequency technology



The BA8100 uses a swept frequency method called EIS (Electrochemical Impedance Spectroscopy). EIS is an accepted technology for evaluating the internal electrochemical and electrical properties of the battery under test. EIS battery analysis can be performed on individual cells or strings with a combined voltage up to 80 V and current up to 3 A. Sweeping the stimulus frequency provides a graphical plot of the battery's response revealing a composite view of the battery's internal properties. Select specific frequencies to evaluate interconnections, deterioration of plates, electrodes, or electrolyte.

Applications

The BA8100 brings EIS technology out of the research lab and into the industrial market with a price-performance ratio perfectly suited for incoming inspection, battery second use (B2U), battery stack service, and manufacturing.

Features & Benefits

- Fixed or swept frequency measurements range (0.05 kHz to 10 kHz)
- Simple 4-wire connection to the battery for accurate measurements
- Perform battery cell or string test up to 80 V
- Measurements of resistance R, reactance
 X, impedance Z, phase angle θ
- Simultaneous V/I measurement to ensure
- exact phase and impedance information
- LAN, USB, and RS232 interface

Мо	del	BA8100			
Imped	ance Z	$\pm (0.5\% \text{ of reading} + 5 \mu\Omega)$			
Volt	age	0.5 V to 80 V			
Cur	rent	0.5 A to 3 A DC			
Pov	wer	200 W maximum			
Frequency	Range	0.05 kHz to 10 kHz			
Frequency	Resolution	0.01 Hz			

603B Handheld Battery Capacity Analyzer

with record storage

The 603B handheld battery capacity analyzer tests 6 and 12 volt sealed lead acid batteries with capacities up to 100 ampere hour (Ah). Test results include voltage, state of charge, and internal resistance. This analyzer also features a built-in USB port and internal memory to store battery information, test configuration, and measurement results for up to 50 batteries.

Model	603B
Supported SLA battery voltages	6 V & 12 V
Ah range	up to 100 Ah
No load (open circuit) voltage accuracy	0.2% ±10 mV
Internal resistance	\checkmark
Load voltage	\checkmark
Record mode for storing test configurations and results	\checkmark

- Test 6 and 12 volt batteries up to 100 Ah
- Test both open and loaded battery voltage
- Powered by the battery under test (no need to replace battery)
- Fast test cycle time for quick sorting of batteries
- Measurements are stored to internal memory
- Pre-load up to 50 test configurations from the computer via USB
- Export record data to a CSV file for further analysis
- Twist-lock test leads can be changed in seconds



Spectrum Analyzers and Oscilloscopes

2680 Series Spectrum Analyzers



Features & Benefits

- 10.1-inch wide-screen (1024 x 600) color display
- Preamplifier
- USB host port to store and recall tracking generator

The 2680 series of spectrum analyzers are lightweight and compact, making them ideal for either bench or field applications. The widescreen color display and built in tools allows the user to visualize the waveform and make precision measurements for applications in 2 way radio, site surveying, EMI pre-compliance and more.

The 2190E oscilloscope combines

performance and value all in one portable solution. With a large, high-resolution display, standard LAN and USBTMC-compatible USB

interface, advanced triggering capabilities, and extensive features such as digital filtering, waveform recorder and 32

automatic measurements, this oscilloscope

offers powerful tools in a small affordable

package.

Key Specifications

2682	2683
9 kHz to 2.1 GHz	9 kHz to 3.2 GHz
\checkmark	\checkmark
	\checkmark
\checkmark	\checkmark
\checkmark	\checkmark

Extended Measurements

- Channel power
- Adjacent channel power
- Occupied bandwidth
- Total power
- Third-order-intercept
- 2D and 3D spectrum monitor



Optional Upgrades

- Reflection measurement
- EMI pre-compliance

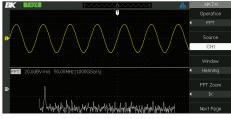


Features & Benefits

- FFT plus four additional math functions
- Versatile triggering capabilities including pulse width, line-selectable video, slope, and alternating trigger
- Advanced tools include digital filter with adjustable limits, pass/fail testing, and waveform recorder mode
- 12 different language user interfaces and context sensitive help

2190E 100 MHz Economy Digital Storage Oscilloscope

Powerful measurement functions



Display and measure the input signal's frequency spectrum. Select one of the 4 FFT windows: Rectangular, Hanning, Hamming and Blackman. Use cursors to measure the spectral component's magnitude and frequency.

Bandwidth	100 MHz
Sample rate	1 GSa/s
Memory	40 kpts
Display	7-inch widescreen color LCD with 800 x 480 resolution

Oscilloscopes

2540C & 2560 Series Digital Storage/Mixed Signal Oscilloscopes



The B&K Precision 2540C Series and 2560 Series offer 2- and 4-channel digital storage oscilloscopes (DSO) and mixed signal oscilloscopes (MSO) with bandwidth up to 300 MHz, sample rate up to 2 GSa/s, and deep memory up to 140 Mpts. Maximize productivity using extensive features such as digital filtering, waveform recorder, pass/fail limit testing, and automatic measurements.

In addition, these instruments provide a large 8-inch color display with 256 levels of intensity grading, which allow these units to capture and display more details of a signal for analysis.



16-channel logic probe and logic analyzer function included with MSO models.

		2540C Serie	s	2560 Series						
DSO Model	2540C	2542C	2544C	2563	2565	2566	2567	2568	2569	
MSO Model	2540C-MS0	2542C-MS0	2544C-MS0	2563-MS0	2565-MS0	2566-MS0	2567-MS0	2568-MS0	2569-MSC	
Channels	2	2	2	4	4	2	4	2	4	
Bandwidth	70 MHz	100 MHz	200 MHz	70 MHz	100 MHz	200 MHz	200 MHz	300 MHz	300 MHz	
Sample rate		1 GSa/s 2 GSa/s (half-channel interleaved) ⁽¹⁾ , 1 GSa/s (per c					/s (per channe	l)		
Max record length		14 Mpts			140 Mpts					
Waveform update rate	60,000 wfms/s			140,000 wfms/s						
Trigger types		Edge, Slope, Pulse, Video, Window, Interval, DropOut, Runt, Pattern								
Waveform math and analysis functions		37 Automatic Measurements, Statistics, Gating, History, Reference, FFT, Addition, Subtraction, Multiplication, Division, Integration, Differential, Square Root								
PC connectivity		ç	Standard LAN (supports SCP	l) and USB dev	vice port (USB ⁻	FMC complian	t)		
vailable Upgrades				·						
16-channel digital logic probe*				\checkmark						
Logic analyzer*		\checkmark								
Serial bus decode and analysis package**				\checkmark						
25 MHz function/arbitrary waveform generator		Standard		\checkmark						

*Standard on MSO model. **Supporting I2C, SPI, UART, RS232, CAN, and LIN Protocols.

⁽¹⁾ On 4-Ch models, Ch1 and Ch2 are interleaved. Half channel operation means that only Ch1 or Ch2 and/or Ch3 or Ch4 is active.

About B&K Precision

For more than 60 years, B&K Precision has provided reliable and value-priced test and measurement instruments worldwide.

Our headquarters in Yorba Linda, California houses our administrative and executive functions as well as sales and marketing, design, service, and repair. Our European customers are most familiar with B&K through our French subsidiary, Sefram. Engineers in Asia know us through our B+K Precision Taiwan operation. Our B&K Brasil office supports our expanding customer base in Brazil and other South American countries. The independent service center in Singapore services customers in Singapore, Malaysia, Vietnam, and Indonesia.





Video Library

View product overviews, demonstrations, and application videos in English, Spanish and Portuguese.

http://www.youtube.com/user/BKPrecisionVideos



Product Applications Browse all of our supported product

and mobile applications. http://bkprecision.com/product-applications