







System Overview

Elspec PQSCADA Sapphire allows all Fault Recorders, Power Quality Analyzers, Revenue Meters and all other IED to be analyzed in one system















Hystorical Data Investigation



Local & Remote Work Stations















Transmission & Distribution

T&D Substation

Switching & Control

Loads & Process

Accurate Data Anywhere, Anytime

Benefits

Multi-vendor support

PQSCADA Sapphire acquires, processes and stores PQSCADA Sapphire allows you to correct device installation need to purchase, install, train users and maintain multiple past and future measurements. systems.

No Missed Events

capabilities enabling the devices to record only raw data. PQSCADA Sapphire will find events according to user custom requirements. Reports can be generated manually defined thresholds during post-processing.

Access Information From Any Location

PQSCADA Sapphire data can be reached from any location using standard secured, firewall friendly protocols.

Get Notifications

SMS and pop-up notifications to users according to preconfigured scenarios.

Easily Fix Misconfigurations

recorded data from any recording device through a variety and configuration errors by recalculating recorded data. of communication protocols and file formats. PQSCADA Reverse Polarity, swap phases, connection type, VT/CT Sapphire simplifies your IT environment by eliminating the ratio and time inaccuracy can be corrected easily for both

Reporting & Compliance Are Easy and Flexible

PQSCADA Sapphire has a flexible reporting and compliance PQSCADA Sapphire has sophisticated event detection engine allowing the design of report templates and compliance policies according to various standards or or scheduled on a daily, weekly, monthly or yearly basis. Reports can also be triggered by compliance policy violation, or the occurrence of an event.

See the Whole Picture

Gain the most useful insights out of your data. PQSCADA Sapphire has a unique set of charts and reports empowering PQSCADA Sapphire can be configured to send emails, your ability to plan control and make data-driven decisions. Get an overview of your electrical network and measuring devices over geographic map.

Introduction

In today's world, power distribution networks deploy an PQSCADA Sapphire's multi-vendor support sets new into the future.

array of protection equipment, power quality analyzers, standards for power monitoring management software. revenue meters and other monitoring equipment to This unique feature enables the gathering and analysis ensure high quality and reliable power flow as well of all field generated data on a central software solution, as energy efficiency. Therefore, the ability to analyze regardless of IED manufacturer. PQSCADA Sapphire is an synchronized data from a variety of data sources within expandable platform - further capabilities can be easily one system is essential in order to meet today's highest added later with add-ons, or developed independently level of reliability, quality, energy efficiency and bring it through the use of API to meet your custom needs and applications.



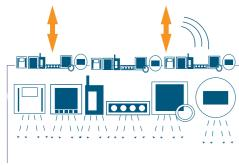
System Architecture











Data Acquisition & Process

Download: Vendor free Integration of Power Quality meters, fault recorders, protection devices, revenue meters and other IED's via standard protocols such as IEC 61850 and Modbus, or by importing COMTRADE/PQDIF files.

Process: Wide range of electrical parameters is calculated based on raw data. Processed data is stored efficiently for quick access, while keeping database size low.

PQSCADA Sapphire is capable of calculating 10,000 different power parameters, including statistics and harmonic amplitude/angle based on waveform raw data.

Storage: PQSCADA Sapphire supports a variety of DB engines such as MS SQL server 2008 and newer. Synchronized logged data, system data and events are securely stored at 1nsec precision. PQSCADA Sapphire supports distributed databases and servers for load balancing.

Developer

PQSCADA Sapphire is a modular software enabling the user to extend capabilities and to meet any application and/or requirement. PQSCADA Sapphire supports two main add-on extensions: **Gateway**: A comprehensive API is available for users who wish to extend PQSCADA Sapphire's communication options. The Getaway add-on can be designed to communicate through any industrial and proprietary communication protocol or file structure.

Report: The report add-on enables the user to design his own report template. Based on the stored data, the add-on also supports the option to calculate additional parameters and statistics, and to present it in the report.

Management

Scheduler: PQSCADA Sapphire supports a variety of automated tasks such as reporting, maintenance, upgrade and notification. The scheduler module allows the user to schedule the task to run automatically on hourly, weekly, monthly, or annually manner or to be triggered in the event of limit value violations.

Configuration: PQSCADA Sapphire configuration module allows the user to configure any parameter on the system including remote devices and servers.

Notification: emails or SMS notifications will be automatically sent in case of violation of thresholds of a predefined grid code, limit value violation, system error or any predefined event.

Overview

PQSCADA Sapphire enables you to view all measurement points on a live geographical map with real time data and general statuses. Each measurement point has two statuses:

- **Elctrical:** Green as long as the electrical conditions at this specific measurement point are according to preconfigured grid code.
- System: Green as long as the measuring device is at operation condition.

In addition to the live map, 3 widgets are available to display the status of the electrical network:

- Power quality: the power quality widget displays a list of measurement points that are in violation of preconfigured grid code. A link to map or investigation is available for quick access.
- **Disturbances:** the disturbances widget displays a list of short predefined events that have happened during the last hour/day/week/month. A link to map or investigation is available for quick access.
- **System:** the system widget displays a list of system messages/warnings about operation condition. A link to system module for further investigation is available.



→ Power Quality

The power Quality module shows at a glance the status of the entire network or individual measurement points for a selected period of time. The power quality conditions are configurable and can meet any power quality compliance standards such as the EN 50160 or any other local or international grid code. Identifying the root cause and type of violation is therefore quick and easy. Multiple compliance conditions can apply to single measurement point for comparison.

A comprehensive report, based on the power quality compliance conditions, can be easily generated from the power quality module.

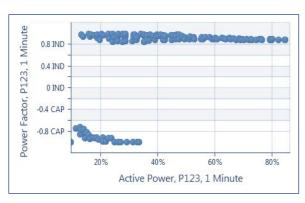


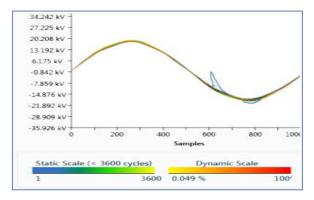
Investigation

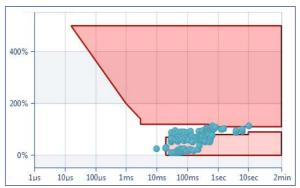
The Investigation module graphically presents trends, histograms, events lists, summary tables, and statistical summaries of any stored parameters. It allows the user to analyze voltage sags/dips, swells, interruptions or any other incident. Each investigation includes multiple views and charts that can be easily exported to MS word with predefined template, a PDF file or to be stored as an image on your computer. sharing an investigation between users of the system can be done with a single mouse click. PQSCADA Sapphire Multi-site investigation allows you to simultaneously view data from many different sites or instruments, to compare data from various locations or times in the same chart. PQSCADA Sapphire unique capability to store continuous waveform recording from PQZIP enabled devices or temporary events recording from standard meters using COMTRADE and or PQDIF file formats makes Event Analysis comprehensive yet easy to

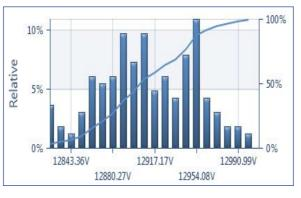
Sophisticated event detection capabilities enable the user to configure events of any measured parameters and/or IO ports. The event mechanism supports out-of-limit events as well as rates of changed limits. Events can be configured with multiple thresholds and conditions with multiple parameters. Another feature of the event mechanism is the ability to aggregate multiple events with logic operation between them. The PQSCADA Sapphire will find events according to user defined thresholds during post-processing.

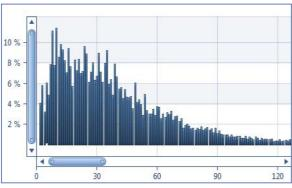
Parameter	Min	Max	Average
RMS V1N (Half Cycle)	4833.875 V	27862.38 V	12902.02 V
RMS V2N (Half Cycle)	219.7576 V	26134,37 V	13014.89 V
RMS V3N (Half Cycle)	48.39349 V	24405.08 V	12848.02 V
RMS I1 (Half Cycle)	2.637337 A	76.16993 A	26,58886 A
RMS I2 (Half Cycle)	3.15611 A	84.70454 A	27.08033 A
RMS I3 (Half Cycle)	3.779934 A	71.51199 A	26.70231 A
Active Power P123 (Cycle)	35991.68 W	2161166 W	889508.9 W
Reactive Power P123 (Cycle)	-689753 VAr	1982784 VAr	331267.4 VAr
Apparent Power P123 (Cycle)	67506.08 VA	2755238 VA	963859.8 VA

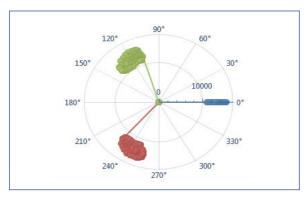












Product Selection Guide

Features	Express	Professional	Enterprise
Teatures			Litterprise
	Supported Paran		
PQZIP	Import/Export	Import/Export	Import/Export
PQZ File	Import/Export	Import/Export	Import/Export
PQDIP PQDIP	Import/Export	Import/Export Import/Export	Import/Export
Excel	Import/Export Export	Export	Import/Export Export
CSV	Export	Export	Export
PQZ HTTP/S	Export	Export	Export
MODBUS			•
IEC 61850			•
120 1030	 Investigation		
Multi-site investigation	2	Unlimited	Unlimited
Trend Chart	•	•	•
Grid Chart	•	•	•
Summary Chart	•	•	•
Spectrum Chart	•	•	•
Statistics Chart	•	•	•
Event Chart	•	•	•
Scatter Event Chart	•	•	•
Scatter parameters chart		•	•
Cyclic Histogram		•	•
Phasors		•	•
	Tasks		
Schedule task			•
Triggered by event			•
	Reports		
Fault location			
Tunic location	Commun		
	Server		
Security			•
Run as System Service			•
Client/Server Architecture			•
Servers Hierarchy			•
	Client Module & Fe		
Overview		•	•
Tags		•	•
	Notifications	5	
Emails			•
SMS			•

Worldwide Innovator in Power Quality

Since 1988 Elspec has developed, manufactured and marketed proven power quality solutions far exceeding our clients' needs and expectations. Our innovations not only simplify the understanding of the quality of power itself, but are also highly compatible, making it suitable for any business and/or application. Elspec's international team of professionals with extensive experience electrical engineering, are ready to provide a tailor-made strategy that will enable a sustainable and efficient use of your electrical energy.



International

ELSPEC Ltd

E-Mail: info@elspec-ltd.com

North America

ELSPEC North America, Inc. E-Mail: info@elspecna.com

Europe

ELSPEC Portugal Lda. E-Mail: info@elspecportugal.com

India

ELSPEC Engineering India Pvt Ltd E-Mail: info@elspec.in

For all Products & Applications Visit us at: www.elspec-ltd.com

